
MPK Relay for Life

Madison Marathon Volunteer sign up guide

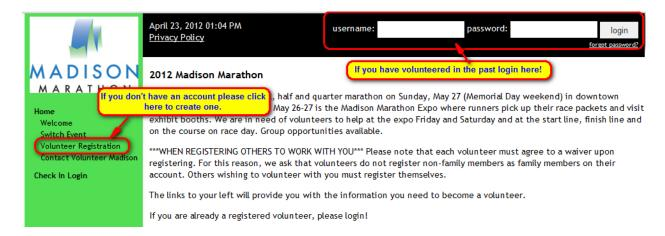
Go to this website.



Once you leave the main Madison Festivals page you will be taken to the marathon volunteer page.



Here is the screen that you will use to login or setup a new Madison Festivals volunteer account.




Notes:

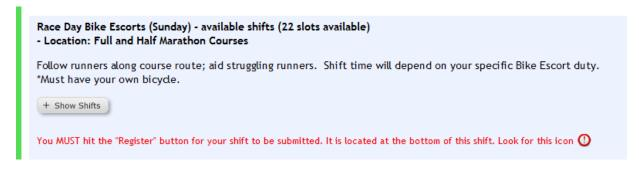
After you have registered you will get an email with a link in it that you will need to click to confirm your account. You will not be able to use the above login until you have done that.

Also If you have not logged in before and create a new account there are a couple of extra steps you will need to do that I couldn't document here since I already had an account.

Once logged in you will see a welcome back screen like the one below.

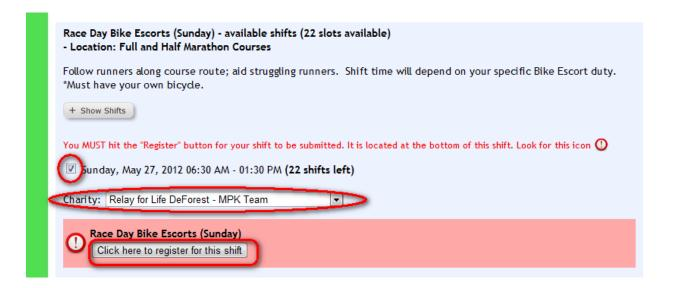


Click on "Shifts" on the left and find this entry to volunteer for "Bike Escort" duty or pick one of the other ones NOT designated for a special group.



Click on the "Show Shifts" button and check the box for the date and choose "Relay for Life DeForest - MPK Team" in the Charity drop down box.

Then Click the Register button in the Red area.



On the next screen Scroll through (or Read) the waiver form and check the "I Agree" box. Double Check your shift and that you have chosen "Relay for Life DeForest – MPK Team". Then click CONFIRM.



Then you will see you're your confirmation page showing the shift(s) you have selected. You should get an email as well and in the case of the Bike Escorts the lead for that area emails us with more info on what to do and where to meet.

